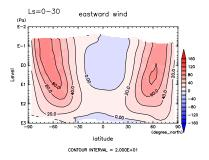
Figures

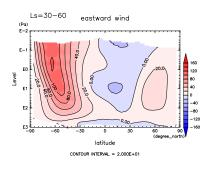
Zonal- and time-mean distribution of zonal wind (U), mass stream function (MSF), and temperature (Temp) are shown.

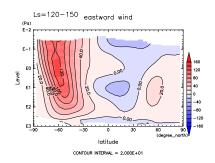


Ls=90-120 eastward wind CONTOUR INTERVAL = 2.000E+01

Figure 1: U at $L_s=0^{\circ}-30^{\circ}$ by dcpam

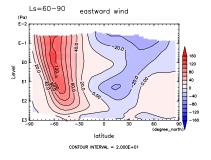
Figure 4: U at $L_s=90^{\circ}-120^{\circ}$ by dcpam





pam

Figure 2: U at L_s=30°–60° by dc- Figure 5: U at L_s=120°–150° by dcpam




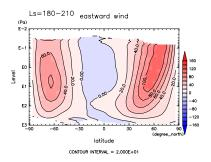


Figure 3: U at $L_s=60^{\circ}-90^{\circ}$ by dcpam

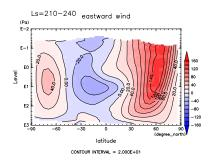
Figure 6: U at $L_s=150^{\circ}-180^{\circ}$ by dcpam

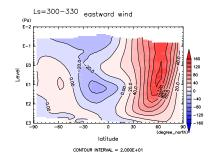


Ls=270-300 eastward wind

Figure 7: U at L_s= 180° - 210° by dcpam

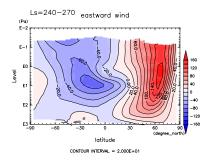
Figure 10: U at $L_s=270^{\circ}-300^{\circ}$ by dcpam





pam

Figure 8: U at $L_s=210^{\circ}-240^{\circ}$ by dc- Figure 11: U at $L_s=300^{\circ}-330^{\circ}$ by dcpam



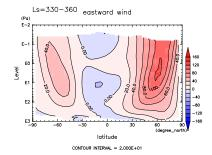
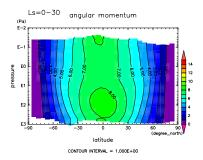


Figure 9: U at L_s=240°-270° by dc- Figure 12: U at L_s=330°-360° by dcpam

pam



Ls=90-120 angular momentum

(Pa)

E-1

E-1


E-2

Gegree_north)

(degree_north)

Figure 13: ANGMOM at $\rm L_s{=}0^\circ{-}30^\circ$ by dcpam

Figure 16: ANGMOM at $\rm L_s{=}90^\circ{-}120^\circ$ by dcpam



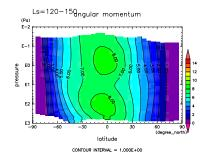
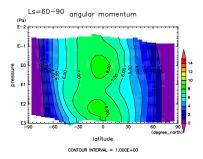


Figure 14: ANGMOM at $L_{\rm s}{=}30^{\circ}{-}60^{\circ}$ by dcpam

Figure 17: ANGMOM at $L_s{=}120^\circ{-}150^\circ$ by dcpam



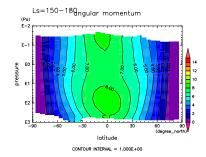


Figure 15: ANGMOM at $L_{\rm s}{=}60^{\circ}{-}90^{\circ}$ by dcpam

Figure 18: ANGMOM at $L_s{=}150^\circ{-}180^\circ$ by dcpam

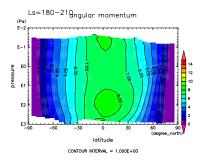



Figure 19: ANGMOM at $L_{\rm s}{=}180^{\circ}{-}210^{\circ}$ by dcpam

Figure 22: ANGMOM at $L_s{=}270^\circ{-}300^\circ$ by dcpam



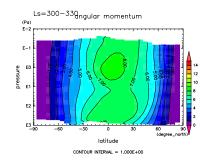



Figure 20: ANGMOM at $\rm L_s{=}210^{\circ}{-}$ 240° by dcpam

Figure 23: ANGMOM at L_s=300°–330° by dcpam



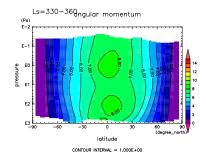
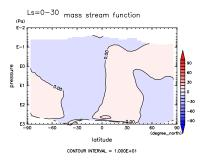


Figure 21: ANGMOM at $\rm L_s{=}240^\circ{-}$ 270° by dcpam

Figure 24: ANGMOM at $L_{\rm s}{=}330^{\circ}{-}360^{\circ}$ by dcpam




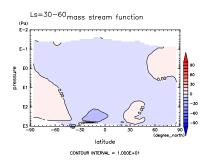


Figure 25: MSF at L_s=0°–30° by dc-pam

Figure 28: MSF at L_s=90°–120° by dcpam



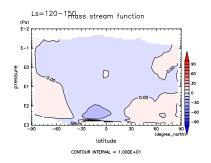
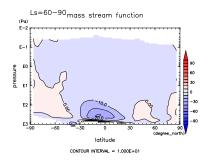


Figure 26: MSF at L_s=30°–60° by dc-pam

Figure 29: MSF at Ls=120°–150° by dcpam



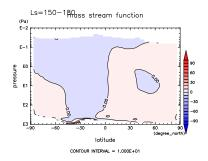
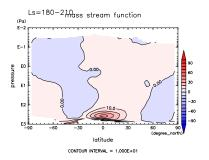
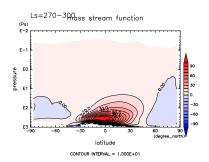


Figure 27: MSF at L_s=60°–90° by dc-pam

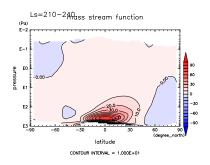
Figure 30: MSF at $L_s=150^{\circ}-180^{\circ}$ by dcpam

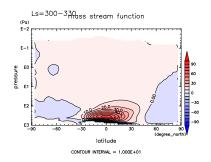




dcpam

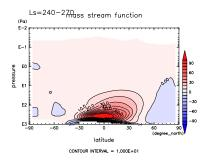
Figure 31: MSF at L_s=180°–210° by $\,$ Figure 34: MSF at L_s=270°–300° by dcpam





dcpam

Figure 32: MSF at L_s =210°-240° by Figure 35: MSF at L_s =300°-330° by $\overline{\text{dcpam}}$



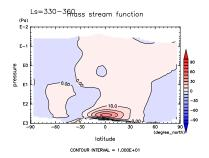
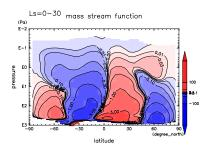
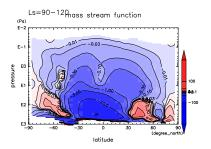


Figure 33: MSF at L_s=240°-270° by $\,$ Figure 36: MSF at L_s=330°-360° by dcpam

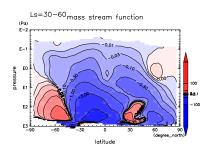
dcpam

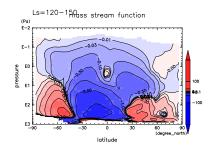




pam

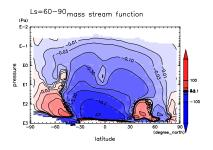
Figure 37: MSF at $\rm L_s{=}0^\circ{-}30^\circ$ by dc- \rm Figure 40: MSF at $\rm L_s{=}90^\circ{-}120^\circ$ by dcpam

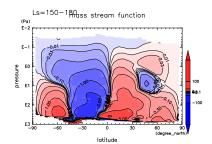




pam

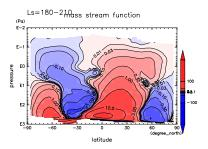
Figure 38: MSF at L_s =30°-60° by dc- Figure 41: MSF at L_s =120°-150° by $\overline{\text{dcpam}}$

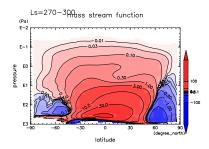




pam

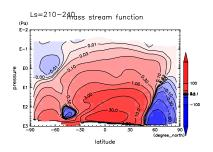
Figure 39: MSF at $\rm L_s{=}60^\circ{-}90^\circ$ by dc- $\,$ Figure 42: MSF at $\rm L_s{=}150^\circ{-}180^\circ$ by dcpam

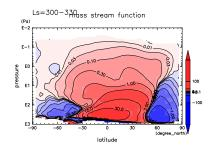




 dcpam

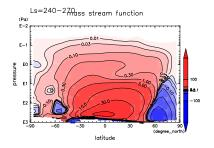
Figure 43: MSF at L_s=180°–210° by $\,$ Figure 46: MSF at L_s=270°–300° by dcpam





dcpam

Figure 44: MSF at L_s =210°-240° by Figure 47: MSF at L_s =300°-330° by $\overline{\text{dcpam}}$



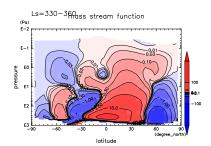
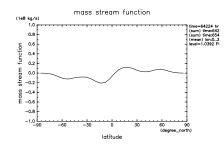


Figure 45: MSF at L_s=240°-270° by $\,$ Figure 48: MSF at L_s=330°-360° by dcpam

dcpam



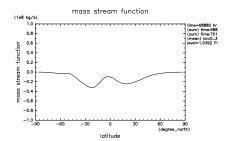
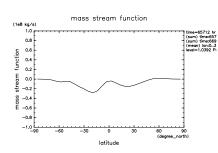
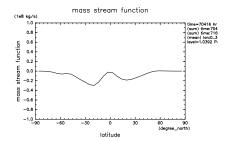


Figure 49: MSF at 1 Pa at $L_s{=}0^{\circ}{-}30^{\circ}$ by dcpam

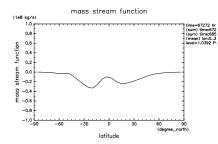
Figure 52: MSF at 1 Pa at $L_s=90^{\circ} 120^{\circ}$ by dcpam

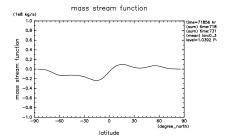




 60° by dcpam

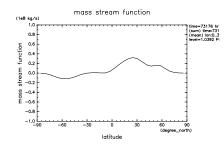
Figure 50: MSF at 1 Pa at $L_s=30^{\circ}-$ Figure 53: MSF at 1 Pa at $L_s=120^{\circ} 150^{\circ}$ by dcpam





 90° by dcpam

Figure 51: MSF at 1 Pa at $\rm L_s{=}60^\circ{-}$ Figure 54: MSF at 1 Pa at $\rm L_s{=}150^\circ{-}$ 180° by dcpam



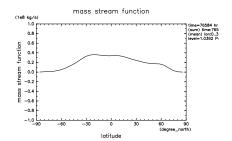
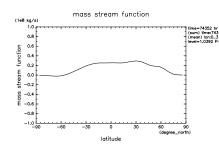
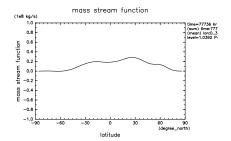


Figure 55: MSF at 1 Pa at $L_{\rm s}{=}180^{\circ}{-}$ 210° by dcpam

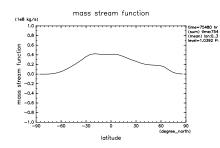
Figure 58: MSF at 1 Pa at $L_{\rm s}{=}270^{\circ}{-}$ 300° by dcpam





 240° by dcpam

Figure 56: MSF at 1 Pa at L_s =210°- Figure 59: MSF at 1 Pa at L_s =300°- 330° by dcpam



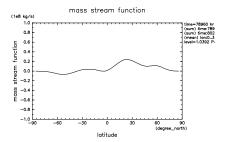


Figure 57: MSF at 1 Pa at L_s =240°- 270° by dcpam

Figure 60: MSF at 1 Pa at $L_s=330^{\circ} 360^{\circ}$ by dcpam


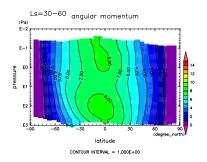


Figure 61: ANGMOM at $\rm L_s{=}0^\circ{-}30^\circ$ by dcpam

Figure 64: MSF at L_s=0°-30° by dc-pam



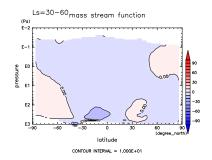
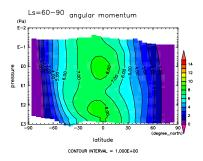


Figure 62: ANGMOM at $L_{\rm s}{=}30^{\circ}{-}60^{\circ}$ by dcpam

Figure 65: MSF at L_s=30°–60° by dc-pam







Figure 63: ANGMOM at $L_{\rm s}{=}60^{\circ}{-}90^{\circ}$ by dcpam

Figure 66: MSF at L_s=60°–90° by dc-pam



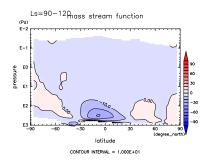
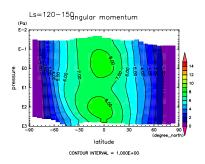
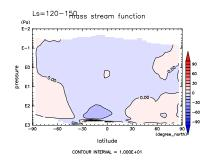


Figure 67: ANGMOM at $L_{\rm s}{=}90^{\circ}{-}$ 120° by dcpam

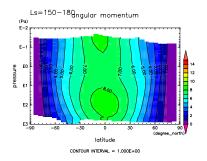
Figure 70: MSF at $L_s=90^{\circ}-120^{\circ}$ by dcpam





 150° by dcpam

Figure 68: ANGMOM at $L_s=120^{\circ}-$ Figure 71: MSF at $L_s=120^{\circ}-150^{\circ}$ by $\overline{\text{dcpam}}$




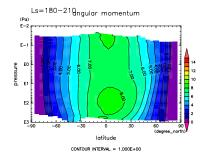


Figure 69: ANGMOM at $L_s=150^{\circ} 180^{\circ}$ by dcpam

Figure 72: MSF at $L_s=150^{\circ}-180^{\circ}$ by dcpam



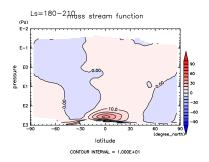
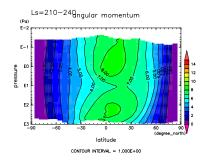
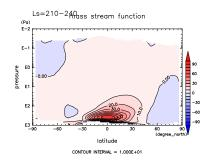


Figure 73: ANGMOM at $L_s{=}180^{\circ}{-}$ 210° by dcpam


Figure 76: MSF at $L_s=180^{\circ}-210^{\circ}$ by dcpam





 240° by dcpam

Figure 74: ANGMOM at L_s =210°- Figure 77: MSF at L_s =210°-240° by dcpam



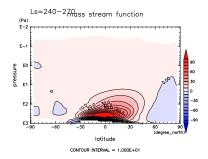



Figure 75: ANGMOM at $L_s=240^{\circ} 270^{\circ}$ by dcpam

Figure 78: MSF at $L_s=240^{\circ}-270^{\circ}$ by dcpam



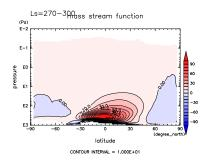
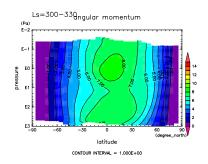
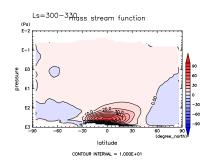


Figure 79: ANGMOM at $L_{\rm s}{=}270^{\circ}{-}$ 300° by dcpam


Figure 82: MSF at L_s =270°-300° by dcpam





 330° by dcpam

Figure 80: ANGMOM at $\rm L_s{=}300^\circ{-}$ Figure 83: MSF at $\rm L_s{=}300^\circ{-}330^\circ$ by $\overline{\text{dcpam}}$



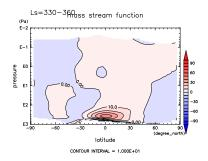
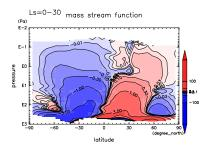


Figure 81: ANGMOM at $L_s=330^{\circ} 360^{\circ}$ by dcpam

Figure 84: MSF at $L_s=330^{\circ}-360^{\circ}$ by dcpam



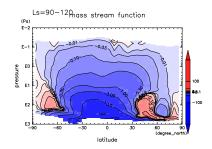



Figure 85: MSF at L_s=0°-30° by dcpam

Figure 88: MSF at $L_s=90^{\circ}-120^{\circ}$ by dcpam



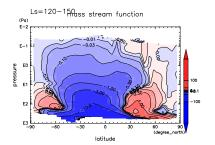



Figure 86: MSF at L_s =30°-60° by dc- Figure 89: MSF at L_s =120°-150° by pam

 $\overline{\text{dcpam}}$



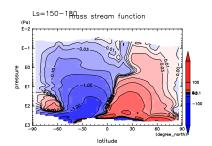
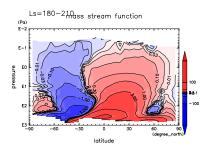
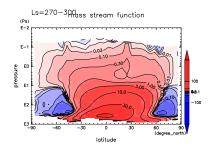


Figure 87: MSF at $L_s{=}60^\circ{-}90^\circ$ by dc- $\,$ Figure 90: MSF at $L_s{=}150^\circ{-}180^\circ$ by pam

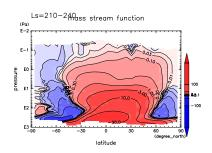
dcpam

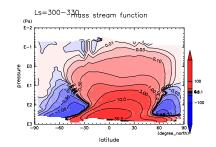




 dcpam

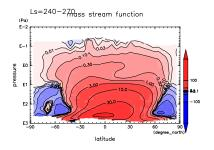
Figure 91: MSF at L_s=180°–210° by $\,$ Figure 94: MSF at L_s=270°–300° by dcpam





 $\overline{\text{dcpam}}$

Figure 92: MSF at L_s =210°-240° by Figure 95: MSF at L_s =300°-330° by $\overline{\text{dcpam}}$



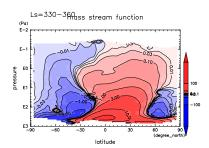
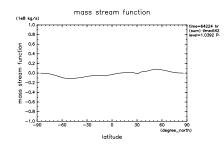


Figure 93: MSF at L_s=240°-270° by $\,$ Figure 96: MSF at L_s=330°-360° by dcpam

dcpam



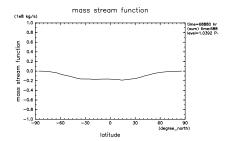
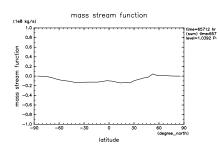
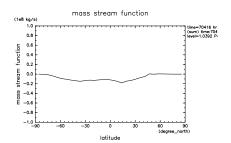


Figure 97: MSF at 1 Pa at $L_{\rm s}{=}0^{\circ}{-}30^{\circ}$ by dcpam

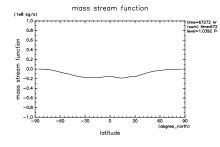
Figure 100: MSF at 1 Pa at $L_s{=}90^{\circ}{-}$ 120° by dcpam





 60° by dcpam

Figure 98: MSF at 1 Pa at $L_s=30^{\circ}-$ Figure 101: MSF at 1 Pa at $L_s=120^{\circ} 150^{\circ}$ by dcpam



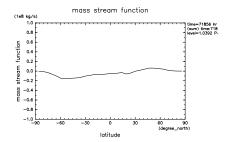
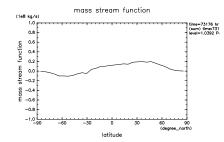


Figure 99: MSF at 1 Pa at L_s =60°- 90° by dcpam

Figure 102: MSF at 1 Pa at $L_s=150^{\circ} 180^{\circ}$ by dcpam



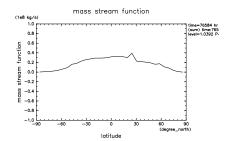
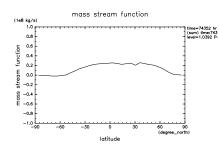
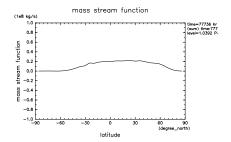


Figure 103: MSF at 1 Pa at $L_s=180^{\circ} 210^{\circ}$ by dcpam

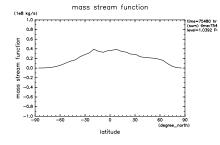
Figure 106: MSF at 1 Pa at $L_{\rm s}{=}270^{\circ}{-}$ 300° by dcpam





 240° by dcpam

Figure 104: MSF at 1 Pa at L_s =210°- Figure 107: MSF at 1 Pa at L_s =300°- 330° by dcpam



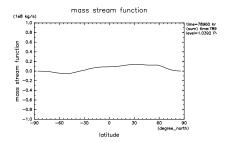
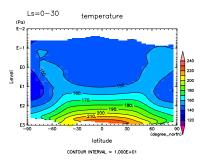


Figure 105: MSF at 1 Pa at $L_{\rm s}{=}240^{\circ}{-}$ 270° by dcpam

Figure 108: MSF at 1 Pa at $L_s=330^{\circ} 360^{\circ}$ by dcpam



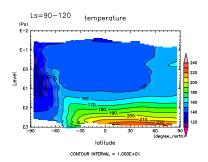

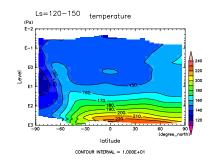


Figure 109: Temp at $L_s{=}0^{\circ}{-}30^{\circ}$ by dcpam

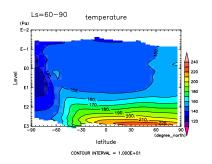
Figure 112: Temp at $L_s=90^{\circ}-120^{\circ}$ by dcpam





dcpam

Figure 110: Temp at $L_s=30^{\circ}-60^{\circ}$ by Figure 113: Temp at $L_s=120^{\circ}-150^{\circ}$ by $\overline{\text{dcpam}}$



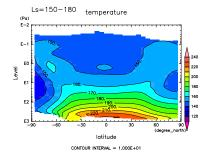
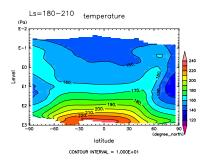


Figure 111: Temp at L_s=60°–90° by $\,$ Figure 114: Temp at L_s=150°–180° by dcpam


dcpam

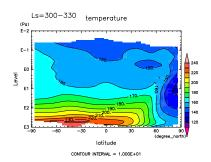


Ls=270-300 temperature Level CONTOUR INTERVAL = 1.000E+01

Figure 115: Temp at $L_s=180^{\circ}-210^{\circ}$ by dcpam

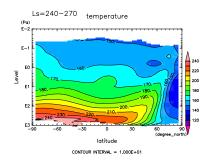
Figure 118: Temp at $L_s=270^{\circ}-300^{\circ}$ by dcpam





dcpam

Figure 116: Temp at L_s =210°-240° by Figure 119: Temp at L_s =300°-330° by $\overline{\text{dcpam}}$




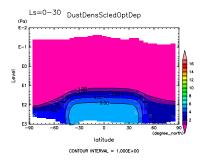
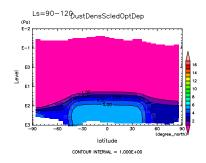


Figure 117: Temp at L_s=240°–270° by Figure 120: Temp at L_s=330°–360° by dcpam

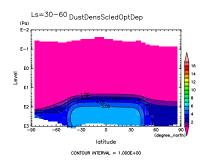
dcpam

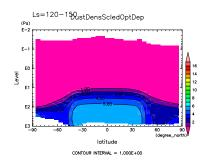




 $L_s=0^{\circ}-30^{\circ}$ by dcpam

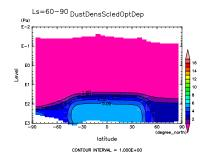
 $\label{eq:Figure 121: DustDensScledOptDep at Figure 124: DustDensScledOptDep at } Figure \ 124: \ DustDensScledOptDep \ at \\$ $L_s=90^{\circ}-120^{\circ}$ by dcpam

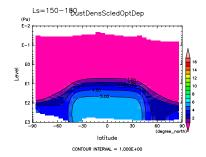




 $L_s=30^{\circ}-60^{\circ}$ by dcpam

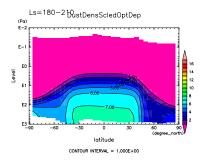
Figure 122: DustDensScledOptDep at Figure 125: DustDensScledOptDep at $L_s=120^{\circ}-150^{\circ}$ by dcpam

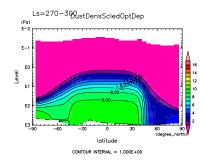




 $L_{\rm s}{=}60^{\circ}{-}90^{\circ}$ by dcpam

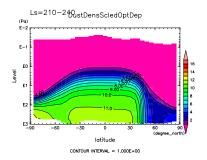
 $\rm L_s{=}150^{\circ}{-}180^{\circ}$ by dcpam

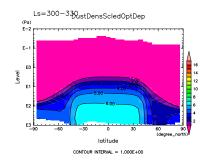




 $L_s=180^{\circ}-210^{\circ}$ by dcpam

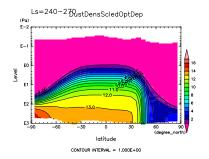
 $\label{eq:Figure 127: DustDensScledOptDep at Figure 130: DustDensScledOptDep at } Figure \ 130: \ DustDensScledOptDep \ at \\$ $L_s=270^{\circ}-300^{\circ}$ by dcpam






 $L_s=210^{\circ}-240^{\circ}$ by dcpam

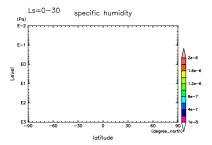
Figure 128: DustDensScledOptDep at Figure 131: DustDensScledOptDep at $L_s=300^{\circ}-330^{\circ}$ by dcpam

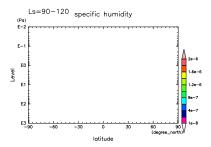




 L_s =240°-270° by dcpam

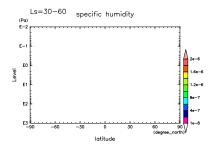
 $\rm L_s{=}330^{\circ}{-}360^{\circ}$ by dcpam

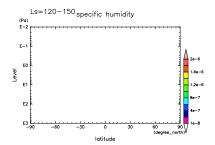




dcpam

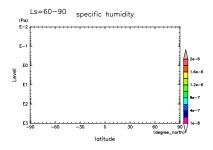
Figure 133: QVap at $L_s=0^{\circ}-30^{\circ}$ by Figure 136: QVap at $L_s=90^{\circ}-120^{\circ}$ by dcpam





dcpam

Figure 134: QVap at Ls=30°-60° by Figure 137: QVap at Ls=120°-150° by dcpam



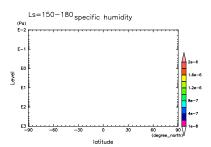
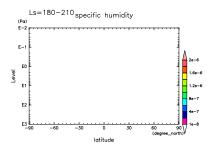


Figure 135: QVap at L_s=60°–90° by $\,$ Figure 138: QVap at L_s=150°–180° $\,$ dcpam

by dcpam



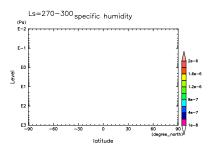
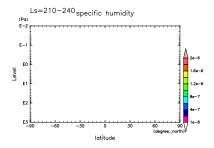


Figure 139: QVap at $L_{\rm s}{=}180^{\circ}{-}210^{\circ}$ by dcpam

Figure 142: QVap at L_s=270°–300° by dcpam



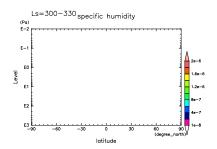
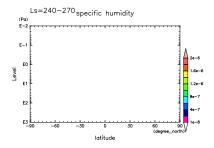


Figure 140: QVap at $\rm L_s{=}210^{\circ}{-}240^{\circ}$ by dcpam

Figure 143: QVap at L_s=300°–330° by dcpam



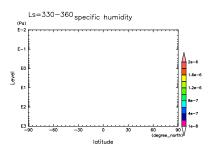
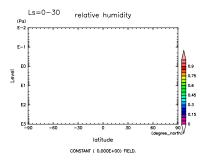
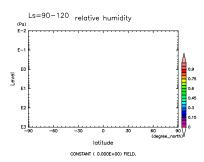


Figure 141: QVap at $\rm L_s{=}240^{\circ}{-}270^{\circ}$ by dcpam

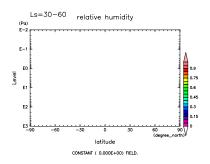
Figure 144: QVap at L_s=330°-360° by dcpam

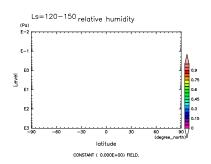




pam

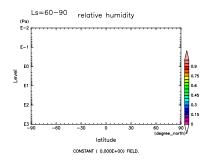
Figure 145: RH at $\rm L_s{=}0^\circ{-}30^\circ$ by dc- \rm Figure 148: RH at $\rm L_s{=}90^\circ{-}120^\circ$ by dcpam





pam

Figure 146: RH at L_s =30°-60° by dc- Figure 149: RH at L_s =120°-150° by $\overline{\text{dcpam}}$



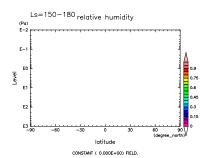
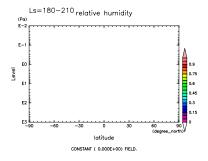
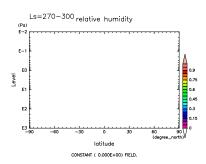


Figure 147: RH at L_s=60°–90° by dc- $\,$ Figure 150: RH at L_s=150°–180° by pam

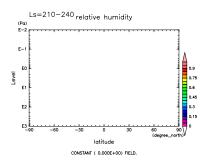
dcpam

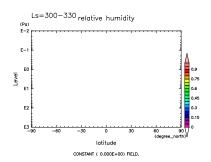




dcpam

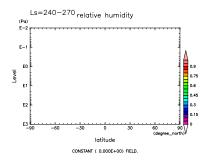
Figure 151: RH at L_s=180°-210° by $\,$ Figure 154: RH at L_s=270°-300° by dcpam





dcpam

Figure 152: RH at L_s =210°-240° by Figure 155: RH at L_s =300°-330° by $\overline{\text{dcpam}}$



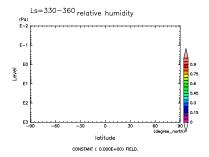


Figure 153: RH at Ls=240°–270° by Figure 156: RH at Ls=330°–360° by dcpam

dcpam